

How to Fold the Booklet




1. Cut around the border.




2. Cut along the dotted line.




3. Open out the page.



4. Fold so the long edges touch.



5. Push open and crease the folds.



6. The booklet is ready!

.yd smiws dous p :90US .beds edt ot op sW Ashark Dad is in He tixes a 7 Sharks under ships sh sh sh 000000 I spot a big We shake 'S hands. ship. book. EASYTEACHING.NET