
How to Fold the Booklet



1. Cut around the border.




2. Cut along the dotted line.




3. Open out the page.



4. Fold so the long edges touch.



5. Push open and crease the folds.



6. The booklet is ready!

limbs the. a big aw. ୍ରାock. .MOO1 ⊺ ⊜eau w∖ Here is a ye clap I ye koala Clowns are clapping C \bigcirc Ô 66 I can see I can ap <u>′</u>ς my hands. two clouds. book. EASYTEACHING.NET