

## How to Fold the Booklet




1. Cut around the border.




2. Cut along the dotted line.




3. Open out the page.



4. Fold so the long edges touch.



5. Push open and crease the folds.



6. The booklet is ready!

.sqate adt .W9†8 l says stop. .dmpts Me walk up The sign 1 like to eat 1 get a Great! <sub>ຈ</sub> °ຶວ Stars in a **র্ডা**ইstorm st st st The dog sees Here is a 'S tree stump. a stick. book. EASYTEACHING.NET