Double, Plus 1

Addition & Subtraction Strategies

Solve the <u>double facts</u> to help work out each <u>near double fact</u>.

Double 3

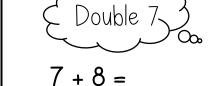
2.



5 + 6 =

Double 2 3.

4.




Double 6 5.

6.



7.



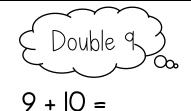
8.



Double, then add 2

10 + || =

9.



10.





Choose one of the facts above. Explain another way you could solve it.