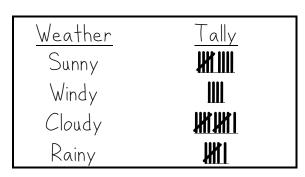

## **Presenting Data**

1B recorded the weather each day during April on the tally chart below.





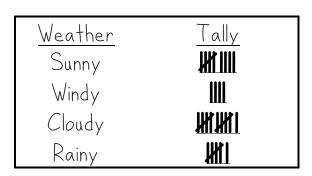
## Weather in April



- 1. Add the data to the empty bar graph (remember the titles).
- 2. Use the graph to answer the questions.
  - a. How many days were sunny? \_\_\_\_\_
  - b. There were more rainy days than \_\_\_\_\_ days.
  - c. How many more cloudy days than sunny days were there?
  - d. Which type of weather was there the most of? \_\_\_\_\_

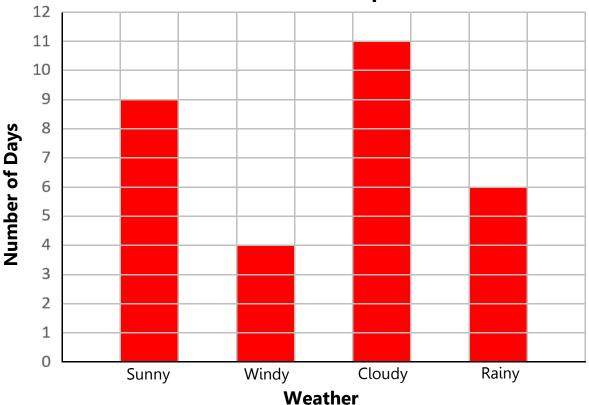
## **Presenting Data Answers**

1B recorded the weather each day during April on the tally chart below.





## Weather in April



- 1. Add the data to the empty bar graph (remember the titles).
- 2. Use the graph to answer the questions.
  - a. How many days were sunny? 9
  - b. There were more rainy days than windy days.
  - c. How many more cloudy days than sunny days were there? 2 more
  - d. Which type of weather was there the most of? Cloudy

